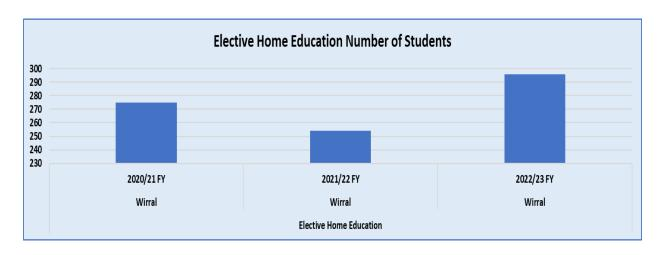
#### CHILDREN, YOUNG PEOPLE & EDUCATION COMMITTEE

2018/19

# ATTENDANCE SERVICE PERFORMANCE REPORT AUGUST 2023 - ELECTIVE HOME EDUCATION APPENDIX 2

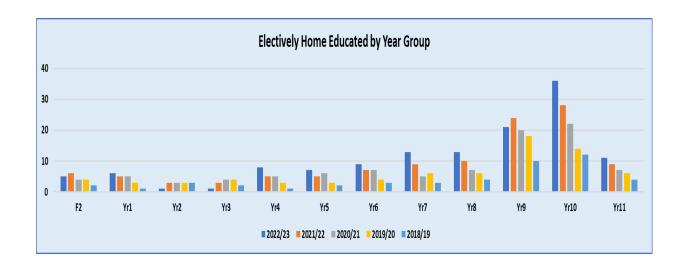


Data Source - Liquid Logic	Numbers of pupils who have gone Electively Home Educated by Year Group:											
	F2	Yr1	Yr2	Yr3	Yr4	Yr5	Yr6	Yr7	Yr8	Yr9	Yr10	Yr11
2022/23	5	6	1	1	8	7	9	13	13	21	36	11
2021/22	6	5	3	3	5	5	7	9	10	24	28	9
2020/21	4	5	3	4	5	6	7	5	7	20	22	7
2019/20	4	3	3	4	3	3	4	6	6	18	14	6

10

12

1

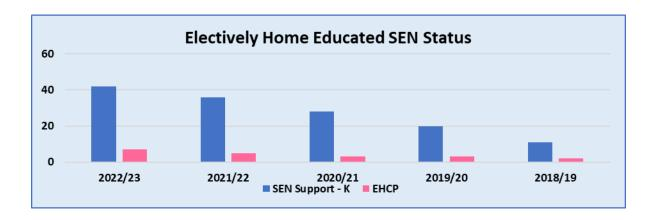


ATTENDANCE SERVICE PERFORMANCE REPORT AUGUST 2023 - ELECTIVE HOME EDUCATION APPENDIX 2

## Data Source - Liquid Logic

Numbers of pupils who have gone Electively Home Educated by SEND status:

	SEN Support - K	ЕНСР
2022/23	42	7
2021/22	36	5
2020/21	28	3
2019/20	20	3
2018/19	11	2



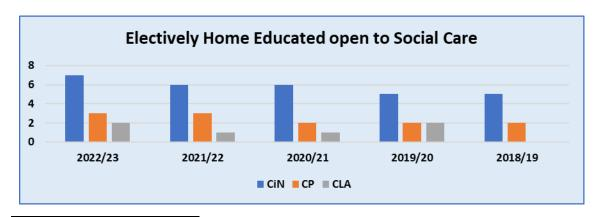
## Data Source - Liquid Logic

Numbers of pupils who have gone Electively Home Educated open to Social Care:

	CiN	СР	CLA
2022/23	7	3	2
2021/22	6	3	1
2020/21	6	2	1
2019/20	5	2	2
2018/19	5	2	0

#### CHILDREN, YOUNG PEOPLE & EDUCATION COMMITTEE

ATTENDANCE SERVICE PERFORMANCE REPORT AUGUST 2023 - ELECTIVE HOME EDUCATION APPENDIX 2



## Data Source - Liquid Logic

Numbers of pupils who have gone Electively Home Educated by gender:

	Male	Female
2022/23	64	67
2021/22	59	55
2020/21	46	49
2019/20	33	41
2018/19	22	25

